

## **Coral Sea Marina**

Unit 3 **Shingley Drive** Airlie Beach QLD 4802

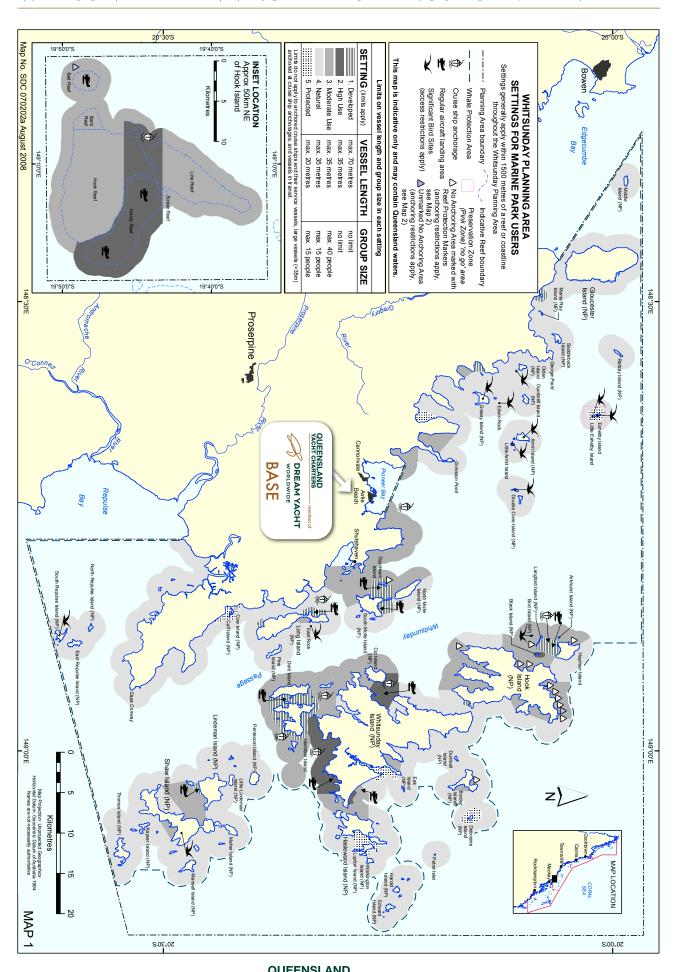
**GPS POSITION: 20.267 S 148.711 E** 

**OPENING HOURS**: 8am - 5pm (closed Christmas Day and New Year's Day)





# WHITSUNDAY PLANNING AREA SETTINGS FOR MARINE PARK



# **BASE CONTACTS**

QYC operates 2 fixed radio "scheds" each day: 09.00 and 15.45. Please stand-by for QYC to call your vessel. Please identify the channel you are calling on Either 82, 86 or 74.

#### **CUSTOMER SERVICE:**

Phone: +61 7 4946 7400

Email: contact.aus@dreamyachtcharter.com

#### **MAINTENANCE TEAM:**

Phone: +61 7 4946 7400 Phone after hours/emergency:

+61 413 417 249

opsadmin.aus@dreamyachtcharter.com

#### VHF:

Base channels: 74, 81 & 82

Marina channel: 9 Emergency channel: 16

#### **EMERGENCY TELEPHONE NUMBERS:**

Base: +61 0413 417 249

Coral Sea Marina: +61 749 462 400

Coastguard: +61 410 013 881

General Emergency: 000 for Police, Ambulance or Fire

Water Police: 07 4967 2222 (call police if no reply!)

Police: 07 4948 8888 VMR: 07 4946 7207 MSQ: 07 4946 2200

Bureau of Meteorology Mackay: 07 4955 1355

Cyclone Advice Services: 1300 659 212

QPWS 1300 130 372 (Marine Animal Stranding Hotline)

# **BASE FACILITIES**

- **☑** Electricity
- ✓ Showers

✓ Luggage storage

- \_ \....
- ✓ Water✓ Toilets
- ✓ Wi-Fi
- ✓ Bar✓ Laundry

**▼** Restaurant

- Swimming pool
- Supermarket / Grocery store
- ✓ ATM
- **☒** Post Office

# **BASE INFORMATION**

## **LICENSE**

Sailing license required: ✓ No ☐ Yes

Queensland Yacht Charters does not require formal boating qualifications or licences in order to holiday with us. Some sailing or boating knowledge and experience is all it takes.

To assist you with your vessel selection, it will help if you have:

- BASIC SAILING EXPERIENCE If you wish to sail, knowing how to handle your sails is a requirement. If your skills are a little limited or rusty, let us know. We offer full-time sail guides or half-day sail guides. If you have handled a windsurfer or a sailing dinghy, you should be able to sail one of our yachts the principles are the same. Your briefing will provide easy-to-follow techniques and show you the ropes! The most important thing you need to have is simple common sense.
- BASIC COASTAL NAVIGATION EXPERIENCE Basic Navigation skills along with anchoring and sail reefing are required. Your briefer's instructions will show you how to use your Whitsunday Chart, tide tables and simple navigation instrumentation to guide you through the islands safely.



# CHARTER EXPERIENCE

To charter a sailing vessel, you will need to have sailing experience and be competent in handling a sailing vessel in most conditions. Alternatively, if you have power boating experience only, then we may have a power vessel to suit and we would recommend this option. Basic Navigation skills, along with anchoring and sail reefing are also minimum requirements. Formal qualifications are not required to charter most of our vessels (excluding the Fountaine Pajot 46 Power cat), although it is highly regarded if you do.

# SAIL ASSISTANCE SESSION

- If your skills are a little limited or rusty, let us know. As you are the Skipper and you are responsible for the safety and well-being of your crew/family and friends, brushing up on your skills with our Sail Assistance Session is the perfect way to achieve peace of mind, with the confidence and competence that you gain. Your briefer will take you out after the morning briefing for your sail assistance session and provide instruction for around 3 hours after your initial boat briefing. (Basically, it's a valuable extension you can add to your Boat Briefing).
- Our aim is to have the briefing and sail assistance session completed by 3pm which will allow you to
  continue on to your first leg of your Charter itinerary with confidence and the assurance that you have
  the skills to take with you to enjoy your Whitsundays Charter Holiday, safely and happily. Your training
  will provide easy-to-follow techniques and show you the ropes! For the benefits you gain, for the
  duration of your charter, it's well worth the time.
- You may also wish to take a Sailing Course from a Sailing School in your local area prior to your
  Charter as this is a wonderful opportunity to gain a new skill and to really benefit from the knowledge
  and expertise which you can then bring with you on your Charter. Learning to sail together as a couple,
  or with friends or family is a skill that you can enjoy and develop over a lifetime, enabling you to
  explore and discover exciting new sailing.
- If you have never chartered in the Whitsundays before, it is highly recommended and worth the small cost to purchase the book "100 magic Miles of the Great Barrier Reef" by David Colfelt. This book will assist you greatly in planning your holiday and will also assist in the briefing process. Although a copy is to be found on all vessels, you will be referring to it at least several times a day whilst on charter. Jam packed with history, resort information, boating information on wind/tides/anchoring techniques/fish and fishing/marine dangers/all anchorages/good diving and snorkeling places just to name a few!
- The Operations Manual that we email to you is also a good source of information that you should be familiar with prior to heading out on your holiday.

# **PAYMENT**

The base can accept: ✓ Visa ✓ MasterCard ✓ Cash

CURRENCY: Australian Dollar (AUD) VOLTAGE: 240V DIALING CODE: +61

# CHRISTMAS AND NEW YEAR BOOKINGS

Queensland Yacht Charters will be closed on 25th December and 1st January. We will be doing one radio schedule on these days which will be in the morning at 9am only. Outside of this time the base will not be manned and radio calls will go unanswered. However, if there is an emergency one of our staff members will be contactable by mobile phone or if no reception then VMR Whitsunday will be of assistance.

# **FUEL**

Fuel is not included in the price of your charter. On return from your charter the de-briefer will take you over to the fuel dock where you will refuel the vessel.

Vessels dropped off at Hamilton Island will be fueled on return to Coral Sea Marina. We will collect your credit card details on arrival and charge the fuel expense to this card. You will need to run the motor for around 3 hours a day to keep your batteries topped-up.

# **OUTBOARD FUEL AND GAS**

All of our vessels are supplied with a Dinghy and our vessels are also supplied with a gas BBQ on board. The cost of this is in addition to your Charter. Outboard fuel and Gas will be added to your Invoice.

# MARINE PARK ENVIRONMENTAL FEES

As the Whitsundays is a Marine Park fees apply to all visitor's and payable to GBRMPA. These fees are in addition to your Charter Fees. Marine Park Fees will be added to your invoice.

# WHAT YOU NEED TO BE AWARE OF

On your arrival to the base, we will collect a security bond dependent on the vessel type. This bond will be pre-authorised on your credit card and refunded to you within 7-14 days of your charter completion unless loss or damage has occurred to the vessel or dinghy.

Your vessel is dived upon and the hull checked for any damage prior to your charter commencing. Once your charter is finished, a dive check is then carried out prior to the next charter. If damage is found to the hull and QYC were not notified by the client, then charges will occur and a loss of the charter bond is a possibility.

CALL OUT FEES: If QYC are called out for a problem to the vessel for which you are not at fault, you
will not be charged. However, if QYC are called out for a problem such as those detailed below the
charge out fee will be taken from your credit card bond, along with time taken to fix the problem.

- WRAPS: Take special care to avoid prop wraps, especially dock lines (to be stowed in a cockpit locker when not in use), dinghy ropes and mooring buoy lines. As your briefer would have made you aware, you need to check where your dinghy rope is located at all times and your dinghy must be pulled in close to the vessel when anchoring, reversing etc. so as not to foul the prop with the rope. This can cause major damage to your vessel and QYC must be notified immediately, so appropriate checks can be taken. If mooring boy line is destroyed, the Great Barrier Reef Marine Park Association will also charge for the replacement of a new one.
- **GROUNDINGS:** No matter how small the grounding, if your vessel 'touches' the bottom, you must let QYC know so we can discuss, check and assess for any damage that may have occurred. As detailed above, the vessel is dive checked before and after every charter, so any damage caused by your charter may be charged to your bond. Do not anchor in shallow water less than 4 meters (with the exception of Gulnare and Dugong Inlets).
- BLOCKED HEADS (TOILETS): The heads are checked prior to you charter to make sure they are in working order and not blocked. Please take care with the heads as they can be easily blocked most commonly with the following: Tampons, 2/3 ply toilet paper (please only use paper supplied by QYC), baby wipes/moist towelettes/face wipes, too much toilet paper being use and flushing anything that you have not eaten. Not only is a blocked head a total inconvenience to your charter holiday but charges may occur if the above items have been found to cause the blockage. You will need to come back into the marina at Coral Sea Marina for the blockage to be cleared.

# **INSURANCES**

#### **BAREBOAT HIRER'S LIABILITY INSURANCE:**

This policy is designed to protect you from claims made against you by others for Loss or Damage to Third Party Property, or the Accidental Death, Bodily Injury or Illness of a Third Party to them caused by (or as a result of) your negligence. For this policy to apply to you, the hire vessel or its tender must be involved in the loss. We recommend Oceanic Marine Risk: Bareboat Hirer's Liability Insurance. https://oceanicmarinerisks.com.au/bareboat-insurance

## **DAMAGE WAIVER INSURANCE:**

The Damage Waiver is a compulsory, non-refundable payment which will cover against any minor loss or damage to/ on the vessel. Payment of the Damage Waiver reduces the excess payable to the security bond per insurable incident (see security bond details below).

#### **SECURITY BOND ON ARRIVAL:**

We require a security bond on your arrival of between \$1,000 to maximum \$3,000 depending on the vessel type. (This amount must be available on your credit card, as we obtain preauthorization on this). The security bond will cover against any loss or damage to the vessel including groundings, rigging, loss of dinghy or outboard, stuck anchors, blocked heads, prop wraps caused by sheets, moorings, anchor ropes, dock lines, dinghy painters, halyards, floating rope and the removal thereof, chase calls due to charterer (i.e. blocked heads). The bond will be released after completion of your charter if there is no damage to the vessel after the Dive inspection. If there are no deductions from the Security Bond, it will be refunded to the Charterer within 14 days of Redelivery Date. In the event of any deductions from the Security Bond for insurance excess or consequential credit card or banking charges, demurrage, repair of any damage or loss of equipment, or any accident, breakdown, recall or repossession of the Boat, the balance will be refunded to the Charterer as soon as is reasonably practicable once the repairs are completed or the deduction is calculated, whichever is the latter. Regardless of clause 13.3, even if the fault is caused or contributed through no fault of the Operator or Charterer (for example, such as striking a marine animal or submerged object) the risk is that of the Charterer's and the Charterer is not entitled to any refund of Charter Fees and is liable for all damage assessed against the Boat. It is recommended the Charterer takes out appropriate insurance cover for such events. Please refer to clauses 3.1, 3.6, and 13.5 to 14.4 of the Charter Agreement for further information.

#### **TRAVEL INSURANCE:**

We strongly advise you are covered by Travel Insurance in case of unforeseen events such as cancellation due to illness, injury or adverse weather (cyclones).

# INTERNATIONAL VISITOR'S - CUSTOMS CLEARANCE

To sail in the Whitsundays make sure your documentation is in order to travel, including a valid passport. Find all of the information you need to plan your trip by visiting this <u>website</u> for information about Australian visas, customs and quarantine regulations.

# INTERNET

Internet access is available at our marina. We advise that you purchase a local SIM card for your phones and tablets, if you have not already pre-arranged International roaming with your provider. There is some WiFi on the populated Islands, however cell phone coverage is limited once you depart the mainland. Most cafes in Airlie Beach provide WiFi.

# CHARGING CAMERA/PHONE/LAPTOP & HAIRDRYERS

All our vessels have inverters which can be used to charge all batteries using your existing 240v plug. You can also bring a 12v phone charger (the ones you use in your car) as all our vessels have the cigarette lighter outlet for this purpose. You can only charge batteries and not run such things as computers or hair dryers etc. The only times you will be able to use your hair dryer is when you visit a marina and use the 240v power.

Phone reception is reasonably good around the islands, but you may not receive on the Eastern side (i.e.: Whitehaven Beach) and in some deep anchorages (i.e.: Nara Inlet). You will generally have reception when traveling between your anchorages and Telstra works best. If anyone needs to contact you, they can always call our office and we will contact you by VHF radio.

# FIRST AID KITS

Your vessel is equipped with a comprehensive first aid kit. However, please be aware that it does not contain the following items: Pain relief or anti-inflammatory medications, seasickness or diarrhea medication, antihistamines or antacid tablets.

# STINGER SUITS/LIFE JACKETS/SNORKEL GEAR/SCUBA GEAR

QYC recommend stinger suits to be worn throughout the year, especially in the warmer months. Jelly fish season generally runs from October to May. All stinger suits can be hired through the dive shop in the marina – Aquadive and can be collected prior to your charter. All snorkel gear is included in your charter fee and obtained through the dive shop (Aquadive) in the marina, and can be collected prior to your charter.

Please note Queensland Yacht Charters do not provide children's life jackets. As they are now compulsory for children under 12 years (in open boats under 4.8 metres), we recommend that you bring your own or if you prefer, they can be hired from the dive shop in the marina (Aquadive).

Scuba Gear may be purchased directly from the Dive Shop on the Marina - Aquadive. Charter guests who wish to dive must have a valid Padi License, not a copy of one, to produce at time of purchase. All transactions and purchase are done directly with Aquadive. Max tanks on the vessel is 2 or 3 at most as there is limited storage on the boats, and we want to minimise damage to the vessels. All instructions on care of the equipment, payment and return of equipment is to be followed as per instruction from Aquadive at time of purchase, as Queensland Yacht Charters, does not hire or take responsibility for Scuba Gear.

# CHARTER START & FINISH - YACHT BRIEFING

Your charter starts from our base in Coral Sea Marina. You can start and finish on any day of the week except Christmas Day and New Year's Day. (Our office is closed on those 2 days).



# ARRIVAL FOR YOUR CHARTER WE OFFER A SLEEP ABOARD THE NIGHT PRIOR

#### ARRIVAL FROM PROSERPINE (WHITSUNDAY COAST AIRPORT):

Flights arrive from Capital Cities in Australia to Whitsunday Coast Airport (Proserpine) from midday to around 3:30pm (there are some later flight arrivals also). Flights are limited daily, as it's a small regional airport).

By the time you arrive from the Airport (45 mins from Proserpine), or from Hamilton Island (an hour and a half to the Ferry Base in Port of Airlie, then a taxi to our Marina) it could be too late for an 8:30am Briefing. You must also shop for your provisioning, pick-up your snorkelling gear etc and any other extras you need or have forgotten that you need to shop for and this also takes time.

**LATE ARRIVALS:** Should you be arriving to the Whitsundays late in the day, then it is recommended you commence your charter the following day.

To allow plenty of time to prepare for your charter and be ready for your briefing, we recommend charter guests take advantage of our Sleep Aboard in the Coral Sea Marina on the night prior to their charter - access to the vessel at 4pm.

#### WHY IS ACCESS TO THE VESSEL AT 4PM:

Your charter yacht is like a floating hotel room. We need plenty of time to turn the vessel around from its previous guests – to not only make sure the vessel is in the cleanest of conditions but to carry out all the on-board checks to make sure everything is functioning perfectly for your trip.

You will be unable to board prior to this time or place any provisions/luggage on board. We can store your items in our office if you do arrive early.

#### ARRIVING IN AIRLIE BEACH BY FERRY FROM THE ISLANDS:

There are regular services to and from most of the island resorts in the Whitsundays. Cruise Whitsundays offer ferry services to and from Port of Airlie. Coral Sea Marina is a short taxi ride away from the ferry terminal. Prices can be found on their website.

# SLEEP ABOARD

A Sleep Aboard allows you time to arrive, do your shopping and relax the night before and be ready for your briefing at 8:30am on the morning of your charter. \*(Only available from our base in Coral Sea Marina, fees apply).

You will have a 10 - 15 minute Sleep Aboard brief, which involves a quick orientation of the basics on board such as lighting, electrics, toilets etc. You will receive a Marina Key which provides access to the bathrooms and showers on the Marina and access to the Marina and your vessel after hours. We recommend that you use the Bathroom and Toilet facilities on the Marina during your Sleep Aboard to avoid filling up your holding tanks prior to your Charter. Taxi's are available and there are a selection of Supermarkets 10 mins away from the Marina. The Town Centre is a pleasant short walk along the Board Walk.



If you are sleeping aboard the vessel on this night and your arrival is after 5PM our office will not be manned. We will however leave instructions on where to find your vessel (with a map) and marina key on our office door.

The fridges will be chilled, and the lights will be on. Coral Sea Marina is located a pleasant 10 minute walk from Airlie Beach. There is a myriad of restaurants to dine in to suit all tastes and budgets.

You must come to the office to complete paperwork and pay your bond first at 3:30pm before your Sleep Aboard and at 8am before your briefing which starts at 8:30am.

# YACHT BRIEFING

On confirmation of your deposit, we will email through our Operations Manual and a Map of the Islands, so you are able to familiarize yourself with the product and area.

# YOUR CHARTER BEGINS ON YOUR CHARTER START DAY, IT IS THE FIRST DAY OF YOUR CHARTER.

The Briefing is at 8:30am on the FIRST DAY of your Charter, to allow plenty of time to do the briefing and to get you out to your first anchorage or mooring.

Please note that it is compulsory to attend your briefing at 8:30am, as we have limited qualified Briefer's and they are booked in advance for the time allotted.

Our Boat Briefer's are professional qualified Briefer's, (they have their Briefer's ticket qualifications as per required GBRMPA and AMSA regulations) they are independent Contractor's, booked to work from 8:30am, to provide your Boat Briefing, the time must be very specific, as there is a lot of information to get through to get your vessel out and to your first mooring. Please be mindful of their time which has been allocated to you and your crew.

# YOUR BOAT BRIEFING IS THE MOST IMPORTANT PART OF YOUR CHARTER IN THE WHITSUNDAYS

If Charter guests are not present for the briefing at the time allotted, they will be obliged to spend the first day in the Marina at their expense, and an extra charge to re-book the Briefer will also be incurred.

Because of the Regulations of the Marine Park and AMSA your Briefing takes a minimum of 4 hours and consists of 2 parts:

**PART 1. AREA BRIEFING:** (Marine Park Rules and Regs, sailing limits, moorings, anchorages, wildlife, whale, and fishing regulations etc.)

As the Whitsundays is classified as a Marine Park Conservation Area, the area briefing will
provide comprehensive instruction regarding the sailing area and the rules and regulations
that apply to protecting our World Heritage listed area and the marine life within it.

As we are an Eco - Certified Company, we take pride in our responsibility to maintain our beautiful Heritage
Listed Marine Park. Ask us how you can contribute by following some basic conservation tips to reduce waste,
keep our waterways clear, protect our Flora and Fauna and respect our Indigenous Owners of the land, the
Ngaro, Gia and Juru people.

#### PART 2. BOAT BRIEFING/INSTRUCTIONS: (Basic navigation and practical boat handling.)

Your briefer will give a detailed walk-through of your vessel's technical equipment, information about safe and accurate navigation, including the vessel's navigational instruments, mooring, anchorage, safety, and practical boat handling. We also provide suggestions for your itinerary.

On board you will find Whitsunday charts, navigational aids, and the cruising guide "100 Magic Miles of the Great Barrier Reef" by David Colfelt. The safety briefing introduces the safety equipment and your vessel's general inventory.

- Please note, if additional briefing time (above the typical 4 hours included) is required for you to safely handle
  the vessel, there will be an additional charge payable for the extra time incurred. You may wish to add a Sail
  Assistance Session. (If the Briefer concludes that you cannot handle the boat safely or do not have enough
  experience you will be required to hire a Sail Guide, for the duration of your Charter at your expense).
- In order not to incur any additional briefing charges, please ensure you are ready for your 8.30am briefing and
  have all your shopping either organised or have someone organise this whilst you are being briefed. Please
  ensure that you have provided the correct and comprehensive information regarding your Sailing/Boating
  experience and your Crew list to our reservations team prior to your arrival, for approval, and to be passed on
  to our Briefer's prior to your Boat Briefing.

# NO SAILING AFTER 4PM:

Charter guests must be anchored or moored at their first destination by 4pm.

No Sailing after 4pm, first crossing from Coral Sea Marina is around 2 hours to Stonehaven or Nara Inlet.

# **DISEMBARKATION:**

On your last day of charter, vessel return to port is 9:00am to disembark by 10:00am. (Please note that prompt departure is appreciated to allow for ample turnaround and cleaning of the vessel for the next Charter Guests)

Please allow approximately one hour to refuel your vessel and complete debriefing paperwork. A quick inspection will take place and we look forward to receiving your input. An underwater diver will check your vessel' hull, keel, rudder(s), propeller(s) and /or bow thruster. Once Queensland Yacht Charters has received the diver's report, and based on this report, if there is no damage found, your bond pre-authorisation is released.

## EARLY RETURN TO BASE:

If you decide to return to Base early, a Marina Berth fee is payable (whether you choose to stay onboard or depart the vessel.) Please contact our team to advise of your return, either by radio or phone, one day prior to your return, as a Berth must be allocated depending on availability. If no Berth is available, a mooring, will be offered for the night, which will also incur a fee.

Please note that an early return will depend on availability of a Marina Berth or Mooring.



# DELIVERY/PICK-UP TO AND FROM HAMILTON

We also offer a delivery/pick-up service at a cost to and from Hamilton Island.

#### HAMILTON ISLAND MARINA START OR FINISH:

Guests arrive at Hamilton Island Airport, they must schedule their flights to arrive in time for the Briefing at 11:00am to 11:30am (depending on arrival of the vessel). (Or arrive the day prior and arrange their accommodation as we do not provide a Sleep Aboard service in Hamilton Island).

Hamilton Island delivery of your boat Pick-up/Start - Drop-off/Finish prices are subject to change.

The Boat is delivered to Hamilton Island by the Briefer on board (Leave Coral Sea Marina 8:30am - Provisioning put on board by Whitsunday Provisioning around 8:00am if ordered – Queensland Yacht Charters does not provide a provisioning service. We recommend provisioning your vessel online with Whitsunday Provisioning).

Your vessel arrives at Hamilton Island around 10:30am approximately and the Briefer aims to have the Briefing started at 11:00am – 11:30am to have enough time to get Charter Guests to their first anchorage. Please note charters commencing from Hamilton Island need to commence briefing on board their vessel no later than 12:00pm.

It is compulsory to attend your briefing at the time allotted, as we have limited qualified Briefer's and they are booked in advance for the time arranged for you. (The Briefer must have the time to complete the briefing and return on the Ferry on the same day, back to Coral Sea Marina.) If Charter guests are not present for the briefing at the time allotted, they will be obliged to spend the first day in the Marina at their expense, and an extra charge to re-book and accommodate the Briefer will also be incurred.

#### **HAMILTON ISLAND MARINA DROP OFF/FINISH:**

Is also at a cost and Vessel must be returned before **10am to allow time to debrief and hand over the vessel**. The Briefer will arrive in Hamilton Island on the first Ferry from Port of Airlie to meet you at your Vessel. After your Debrief his return of the vessel to Coral Sea Marina is approx 3-4 hours depending on vessel and weather.

Most Charter Guests stay the night prior in Hamilton Island to be able to hand over the vessel to the Briefer in the morning and to catch their flights. There is a cost for the Marina Berth overnight. Overnight marina berths must be pre-booked with our reservations team, by email or by calling us at our office on 07 4946 7400 including the time and date of your overnight stay, an overnight booking gives you access to marina and resort facilities and services available to you during your stay. Check in time is between 11 am - 3 pm and check-out is at 11:00 am the following day.

Prior to your arrival for your stay contact Hamilton Island Marina on VHF Channel 68 or by phone on 07 4946 8353 during office hours, 8.00am - 5.00pm. The Booking fee is payable directly to Hamilton Island Marina on arrival. To make you stay effortless, the on-water marina concierge staff will guide you to your allocated berth and assist with lines at the dock. The staff will provide you with an outline of marina and resort facilities available to you during your stay.

**HAMILTON ISLAND FINISHES:** If you are disembarking at Hamilton Island, your finish time would be 10am unless changed by prior arrangement. If you have an early flight our debriefer may not be able to get across to the island in time in which case, we will ask that you leave a note with feedback of your charter. For early departures, it is recommended that you pre organise transfers to the airport by the resort link bus or pre-book a taxi.

HAMILTON ISLAND RESTRICTIONS: At certain times of the year Hamilton Island is exceedingly difficult to get into (even if you book way in advance). These times generally are school holiday periods and New Year's Eve. Any booking at any time will not be confirmed until the morning of your stay there. During Hamilton Island Race Week, overnight stays are not permitted but you may visit for an hour or two (for an hourly rate) whilst the vessels are out racing if a berth is available.

Unfortunately, we cannot arrange a Sleep Aboard on Hamilton Island.

During Hamilton Island Race Week pick-up and drop-off of the vessel is not possible.

#### TRANSFERS FROM HAMILTON ISLAND AIRPORT TO HAMILTON ISLAND MARINA:

Transfers can be arranged by yourself on arrival through the resort link taxi service. You can use the house phone at the airport and dial 1 for the taxi service. You can call the Marina Office (07 4946 8353) and find out if your vessel has arrived and where it may be berthed. Courtesy trolleys and wheelbarrows for luggage and provisions are located at the end of each marina arm for your use. If you arrive before your vessel, luggage can sometimes be stored in the marina office.

#### IF YOUR ARRIVAL TO HAMILTON ISLAND MARINA IS LATER THAN 12:00 MIDDAY:

You will be required to ferry to Coral Sea Marina at your expense and overnight on board your selected vessel for the evening, Sleep Aboard charge will apply and pre-booking of Sleep Aboard is required. Your brief will commence from Coral Sea Marina the following morning at 8:30am.

#### IF YOU ARRIVE AT HAMILTON ISLAND AIRPORT AND WISH TO COMMENCE YOUR

CHARTER FROM AIRLIE BEACH: You can arrange your transfers to Port of Airlie via Cruise Whitsundays (they meet all incoming flights). When you disembark from the plane, make your way to the Cruise Whitsunday desk to book your ferry transfer to Port of Airlie on the mainland. Or prearrange your Ferry Transfers in advance Taxis are available from Port of Airlie Terminal to our base in Coral Sea Marina which is a 10-minute drive away.

**OUTSTANDING PAYMENTS DUE:** All outstanding monies due to Queensland Yacht Charters must be pre-paid prior to your arrival at Hamilton Island. If there are any outstanding amounts, we will provide the briefer with a letter authorizing us to charge your credit card for outstanding monies and the security bond. Fuel will be charged on consumption when the vessel returns to Coral Sea Marina.

#### HAMILTON ISLAND MARINA START AND FINISH AT CORAL SEA MARINA:

Board your vessel at Hamilton Island Marina and return your vessel to Coral Sea Marina. One way delivery fee is applicable. Please note, these options are strictly subject to availability and advance notice is required. Prices are also subject to change at any time.

# **BAGGAGE**

It is preferable to take soft luggage instead of hard suitcases as they may be too cumbersome on board your vessel. If necessary, storage at our base is provided for your bags.

# **BASE AND EMERGENCY CONTACTS**

- Base emergency telephone number: +61 0413 417 249
- Marina emergency telephone number: +61 749 462 400
- Coastguard emergency telephone number: +61 410 013 881
- VHF base channels: 74, 81 & 82
- VHF marina channel: 9
- VHF emergency channel: 16







# **ACCESS BY PLANE**

**PROSERPINE AIRPORT (AKA) WHITSUNDAY COAST AIRPORT:** 38 km from the base – 45 minutes by car. During the high season there are regular flights from various Australian capital destinations. Please check schedule on the <u>airport website</u>.

HAMILTON ISLAND AIRPORT: daily 60 min. ferry trips from Hamilton Island Airport Marina to Port of Airlie in Airlie Beach. During the season there are regular flights from various Australian capital destinations. Please check schedule on the <u>airport website</u>.

# TRANSFERS FROM THE AIRPORT TO CORAL SEA MARINA NORTH

If you need an organised transfer to or from the airports, please contact our Reservations Team.

One way or return pre-booked transfers from Whitsunday Coast Airport are available.

For bus transfers from Whitsunday Coast Airport to our base, Queensland Yacht Charters prefers to use <u>Heart of Reef Shuttles Airport Transfers</u> – Proserpine to Coral Sea Marina.

For transport from Hamilton Island Airport to our base, please visit <u>Cruise Whitsundays Ferry Service</u>. Ferry transfers Hamilton Island and Hamilton Island Airport to Port of Airlie.

Major car rental companies operate their offices at all airports, please refer to airport web sites for list, working hours and contacts. Taxis are regularly available in front of Proserpine Airport: <a href="www.mackaytaxi.com.au">www.mackaytaxi.com.au</a>.



# **ACCESS BY ROAD**

FROM SOUTH EAST QUEENSLAND: 1,708 kilometres (14 hours) Take Bruce Highway/A1 North to Shute Harbour Road/State Route 59 in direction of Airlie Beach. Left turn to Coral Sea Marina North (aka Abell Point Marina) and immediately turn right. Continue to end of the road to the roundabout. Twenty-minute loading zone parking is available for bag drop off. A secure long-term parking service for the duration of your charter is available - your vehicle will be picked up and returned to Coral Sea Marina North. Contact our base for availability, fees and charges.

FROM CAIRNS – NORTHERN QUEENSLAND: 632 kilometres (9 hours) Take Bruce Highway/A1 South to Shute Harbour Road/State Route 59 in direction of Airlie Beach. Left turn to Coral Sea Marina North (aka Abell Point Marina) and immediately turn right. Continue to end of the road to the roundabout. Twenty-minute loading zone parking is available for bag drop off.

A secure long term parking service for the duration of your charter is available - your vehicle will be picked up and returned to Coral Sea Marina. Consult our base for availability, fees and charges. Whitsunday Parking.





# **ACCESS BY BUS**

<u>Greyhound Bus Service</u> offers daily services throughout Australia. Pick up location available from Port of Airlie in Airlie Beach.

Information subject to change without notice.





# **PROVISIONING**

This base provides a provisioning service: 

✓ Yes ✓ No There are several options for provisioning.

# WHAT IS INCLUDED?

All our vessels are fully equipped with sheets, pillow cases, 2 bath towels per person (towel packs available for additional cost, 10 towels), tea towels, pillows and blankets, fully equipped galley with all crockery, cutlery and coffee plunger, gas deck BBQ, refrigeration, freezers (on most vessels), hot and cold pressure water, stereo/CD player, DVD/TV - (TV reception for TV's is not available and use of the TV is only for playing DVD's)., snorkel gear, dinghy with outboard motor, cabin fans, charter plotters on most vessels, all navigation equipment, depth instruments and wind/speed on yachts and wet weather jackets.

# STAPLES PACK

Garbage bags, dish washing liquid, bathroom soaps (small hotel style), toilet paper, sponge and scourer, matches, pegs, vinegar, salt and pepper.

# WHAT TO BRING

- Beach Towel (we do not supply but can be hired)
- 30+ Sunscreen and Zinc Cream
- Insect Repellent
- Polarised Sunglasses (a must for spotting reefs and bommies)
- Hats and Sand Shoes
- Light clothing for summer and light jacket/windcheater/ track pants for winter
- Smart casual clothing for visiting resorts

- Your favourite games and reading material (we supply a pack of playing cards, board games can be hired)
- MUSIC Download your music from Spotify or similar, so you have your own holiday playlist
- ENTERTAINMENT Download your favourite movies or TV Shows on your i-pad or phone
- Fishing gear (as we do not supply but can be hired – see fishing section)

Try and pack all your essentials in soft bags as these are much easier to stow on board. We can store extra luggage on your behalf for the duration of your charter but only if starting and finishing in Airlie Beach.





# PLANNING YOUR PROVISIONING

Provisioning for your Charter is easy. We have three Supermarkets in Airlie Beach to choose from – all within a ten minute taxi ride from the Marina.

Before you plan your shopping list, take note of the fridge size of your boat and keep in mind that you have a much smaller storage capacity on board and in the fridge. Where possible buy UHT milk and juices as the cartons are easier to store on board rather than large bottles and they don't require refrigeration until opened. Another tip is to pierce the salad bags and roll them up to create more room in the fridge.

There are BBQ's on board all of our boats which makes cooking meals a lot easier.

Most charter guests over shop for alcohol and discover there is not a lot of space to store it on board, and a lot is left over which cannot be taken home on a flight – as in meal planning, plan your alcohol purchases to your daily consumption rate per person. We can supply extra eskies if required and ice can be purchased at the Café on the Marina.

We generally recommend that you plan your supermarket shopping per meal – How many breakfasts, lunches and dinners? Then include snacks, for kids and nibbles for drinks. Consider dietary requirements and preferences and shop accordingly. We also recommend that you purchase some drinking water approx. 2 litres per person per day.



# LOCAL SUPERMARKETS

You may choose to shop for yourself from either of the three Supermarkets in Airlie Beach which are easily accessed from our base with a 10 minute taxi ride. All Supermarkets have a Liquor Shop close by.

If you choose to shop online at several supermarkets in the area, we cannot take responsibility for delivery of Coles / Woolworths Online Services, as the charterer must be present to accept delivery in this instance.

You may wish to consider online 'Click & Collect' supermarket options.

#### **ALCOHOL DELIVERIES:**

Deliveries of alcohol are accepted up to a few weeks before your charter but please make sure that the boxes are clearly marked with your Charter Booking name and Number and our business name (Queensland Yacht Charters). We can then store until your charter commences. We will not accept any liability, for damage or loss should it occur.

#### YOU CAN HAVE THESE DELIVERED TO THE FOLLOWING ADDRESS:

Queensland Yacht Charters Unit 3, Shingley Drive Coral Sea North Marina Airlie Beach QLD 4802

#### SHOP FOR YOURSELF WITH OUR LOCAL RECOMMENDATIONS:

#### **Coles Cannonvale**

Monday - Friday: 8am - 9pm Saturday: 8am - 6pm Sunday: 9am - 6pm

## **Woolworths Cannonvale**

Monday – Friday: 8am - 9pm Saturday: 8am - 6pm Sunday: 9am - 6pm

## **Woolworths Airlie Beach Central**

Monday - Friday: 8am - 9pm Saturday: 8am - 6pm Sunday: 9am - 6pm

#### Fishi


Fresh fish, seafood and specialist catering.

## **Master Butcher Whitsundays**

Selection of excellent quality meats can be cryovaced for your charter.

Opening hours may differ during public holidays and are subject to change without notice.





# HAMILTON ISLAND PROVISIONING

The facilities for grocery shopping on the island are more limited than on the mainland and at a cost you would expect from an island resort. There is an IGA supermarket, a bottle shop which provides a large range of alcoholic beverages and a bakery. It is recommended however that you pre - plan your provisioning and order through Whitsunday Provisioning which will be placed on board your vessel and delivered to Hamilton Island.

Many of our clients enjoy a mid-charter stopover at Hamilton Island Marina. Overnight marina berths are available which must be pre-booked with our reservations team, by email or by calling us at our office on 07 4946 7400 including the time and date of your overnight stay, an overnight booking gives you access to marina and resort facilities and services available to you during your stay. Hamilton Island offers a variety of activities, shopping, swimming pools and many restaurants. An IGA Supermarket, is available for a mid-charter stock-up, along with a bakery, and cafes for that latte if you need a bit of civilization.

Check in time is between 11am - 3pm and check-out is at 11:00am the following day. Prior to your arrival for your stay contact Hamilton Island Marina on VHF Channel 68 or by phone on 07 4946 8353 during office hours, 8.00am - 5.00pm. The Booking fee is payable directly to Hamilton Island Marina on arrival. To make you stay effortless, the on-water marina concierge staff will guide you to your allocated berth and assist with lines at the dock. The staff will provide you with an outline of marina and resort facilities available to you during your stay.

# ONLINE PROVISIONING

Whitsunday Provisioning has been operating exclusively within the Whitsundays since 1984. They provide an excellent service, delivered directly to your vessel, neatly packed in cool boxes and ready for your arrival. Along with single grocery items, they offer prepared meals and platters, with a range of dietary requirements, beverages and alcohol.



# SAIL GUIDE

Have you ever seen people relaxing on a yacht and wished it could be you? Good news, it can be, with a Sail Guide on your Charter. You don't need to be able to sail to hire a yacht and it can also be affordable. If you can't sail we can find you a professional Sail Guide to do the sailing for you, leaving you and your guests to enjoy a relaxing, hassle-free vacation.

Our Sail Guides have the expertise and local knowledge to take you to all of the best locations including stunning beaches, fishing, snorkelling and diving spots, secluded bays and scenic walks to name a few, making the most out of the Whitsundays on your Queensland Yacht Charter. Your sail guide will require a private cabin and all meals and beverages provided daily throughout the duration of your holiday. The same is applicable if you wish the services of a hostess/cook. If we are able to provide a husband and wife team, only one cabin is required for your crew. Alternatively, two cabins are required.

As we are Bareboat Charter (not Skippered Charter) when a Sail Guide is hired, by the Charter Client, the Charter Client is responsible for the vessel and is the Skipper of the Vessel (signs the Charter Agreement) - as the Hirer of the Vessel the Charter Client is responsible for the Vessel until the vessel is returned to Coral Sea Marina. The Sail Guide is hired by the Charter Client to return the vessel to the Marina. The security Bond is released within 7 to 14 days. The Charters duty of care is to return the vessel to Base, it is their responsibility if they change the drop off location also.

Should a sailing guide be put on board either at the Charterer's or Operator's request the sailing guide will be the sole responsibility of the Charterer and the Charterer will pay the Operator for the sailing guide at the current daily rate listed at the Operator's offices and feed and accommodate the sailing guide.

If a sailing guide is put on the Boat, then although the Charterer will have possession, command, navigation and full control over the Boat, the sailing guide is to be sole judge as to whether it is reasonable or prudent to sail at any time and as to whether any specified anchorage is reasonably safe.

Sail Guide Options: SAIL GUIDE HALF DAY OR SAIL GUIDE FULL DAY OR HOSTESS/COOK PER DAY

# SAIL ASSISTANCE SESSION

If your skills are a little limited or rusty, let us know. As you are the Skipper and you are responsible for the safety and well-being of your crew/family and friends, brushing up on your skills with our Sail Assistance Session is the perfect way to achieve peace of mind, with the confidence and competence that you gain. Your briefer will take you out after the morning briefing for your sail assistance session and provide instruction for around 3 hours after your initial boat briefing. (Basically it's a valuable extension you can add to your Boat Briefing).

Our aim is to have the briefing and sail assistance session completed by 3pm which will allow you to continue on to your first leg of your Charter itinerary with confidence and the assurance that you have the skills to take with you to enjoy your Whitsundays Charter Holiday, safely and happily. Your training will provide easy-to-follow techniques and show you the ropes! For the benefits you gain, for the duration of your charter, it's well worth the time.

You may also wish to take a Sailing Course from a Sailing School in your local area prior to your Charter as this is a wonderful opportunity to gain a new skill and to really benefit from the knowledge and expertise which you can then bring with you on your Charter. Learning to sail together as a couple, or with friends or family is a skill that you can enjoy and develop over a lifetime, enabling you to explore and discover exciting new sailing destinations all around the world.

## **FUEL AND WATER**

Fuel and water are conveniently located at both Coral Sea Marina and Hamilton Island Marina. The water is drinkable on the boat however, you will probably prefer bottled water, around 1-2 litres per person per day.



# **HOTEL SUGGESTIONS**

#### **Airlie Beach**

- Heart Hotel
   Main Street, Shute Harbour Road,
   Airlie Beach
- Shingley Beach Resort 115 Shingley Dr, Airlie Beach
- Coral Sea Resort
   25 Oceanview Avenue,
   Airlie Beach
- Airlie Beach Hotel
   16 Airlie Esplanade,
   Airlie Beach




#### **Airlie Beach**

- Fat Frog
   44 Coral Esplanade,
   Cannonvale
- The Garden Bar Bistro, Coral Sea Marina, Airlie Beach
- Bohemian Raw Café, Coral Sea Marina, Airlie Beach
- La Tabella Trattoria, The Esplanade, Airlie Beach
- Northerlies Bar and Grill, 116 Pringle Road, Paluma
- Sorrento Restaurant & Bar, Coral Sea Marina, Airlie Beach
- Anchor Bar,
   5 Golden Orchid Drive,
   Airlie Beach











# LOCAL AREA INTRODUCTION

"Queensland Yacht Charters member of Dream Yacht Charter acknowledges the Traditional Owners of the land and the waterways of the Whitsundays in which we conduct our Charter business. We pay our respects to their Elders, past and present, and the Elders from other communities including the Ngaro, Gia and Juru people."


The Whitsunday people were different even from coastal people, in that they were primarily maritime people. They hunted large marine animals from very sturdy three-piece bark canoes, and sometimes outrigger canoes. Their domain was the sea, the reefs and the tidal mangrove systems within it.

Some remnants of this unique indigenous maritime heritage are still visible and accessible on several islands. In the Nara Inlet [Hook Island], initial occupation, dates back to 9,000 years ago. That is the oldest site discovered in the Great Barrier Reef Marine Park and one of the oldest sites so far discovered on the East coast of Australia. Within the hills of the inlet is the Ngaro cultural site; caves with ancient rock wall paintings and interactive displays where you can learn about the history of the Ngaro Aboriginal people.

A visit to Nara Inlet is not complete without venturing further down to the bottom of the inlet, where you will find a magical fresh-water rock pool and refreshing waterfall, however this natural pool only flows during the rainy seasons. You can stand in front of the cave on the hillside above Nara Inlet, looking out at the peacefully anchored yachts to the lush vine forest across the water and let your imagination run back thousands of years. You'll see the Ngaro people certainly knew how to pick a good spot.

The spectacular Whitsunday Islands are a chain of 74 beautiful, tropical islands located off the Eastern coast of Australia in the Coral Sea. These rugged islands are covered in lush tropical vine forest and surrounded by brilliant, clear blue and turquoise water teeming with tropical fish, manta rays, turtles, dolphins, migrating whales and their babies, and if you are really lucky an occasional dugong sighting.















This special sailing ground is a nature lover's dream with idyllic stretches of beach, numerous uninhabited islands teeming with wildlife and stunning coral reefs. The Whitsundays are inside the Great Barrier Reef, the world's largest coral reef that stretches more than 1,600 miles.

The Whitsundays are one of the few places in the world to combine nature at its unspoilt best with your choice of civilisation – from six-star sophistication to a hammock on the beach.

The area is home to a collection of renowned, chic island resorts, including Hayman Island, Hamilton Island, Daydream Island Resort and Palm Bay Resort. Restaurant dining is available at Hamilton Island Resort. Hayman Island and Daydream Island do not offer overnight berthing unless you wish to overnight at their resort. Hamilton Island and Palm Bay both welcome day and overnight guests. Additional fees do apply.

Today in this special World Heritage area, our base team can help you with custom itineraries starting from a five-night minimum, based on extensive local knowledge.

Contact us for assistance for itinerary suggestions to suit your preferences, whether you love fishing, snorkelling, bush walking, paddle-boarding, playing pirates with the kids, watching for whales or kicking back in a calm beautiful bay.





- TAKE A SCENIC FLIGHT: See the Whitsunday Islands including the romantic Heart Island from a different perspective with a seaplane or helicopter flight. There are a number of options, from short hops to longer flights that even touch down on the Outer Great Barrier Reef.
- 2. PLAN A WHITSUNDAY WALK: Whitsunday Islands National Park has many walking tracks—many with staggering views. Choose one that suits your ability and time available. Take the opportunity to explore some of the rugged, densely vegetated islands. All the walks on Whitsunday Island are part of the Whitsunday Ngaro Sea Trail one of Queensland's 10 Great Walks. It's a boating-walking trail around the beautiful Whitsunday islands.
- 3. VISIT WHITEHAVEN BEACH: One of the most spectacular spots to visit on board your vessel is famous Whitehaven Beach to enjoy the impossibly white sand. This unspoiled haven is rated amongst the top ten beaches in the world. Enjoy over 6 kilometers of beach with turquoise waters and fantastic views across the Coral Sea, where you can sometimes spot pods of migratory whales.



- 4. CELEBRATE A SPECIAL EVENT OR ANNIVERSARY: If you're looking for the ultimate destination wedding, birthday celebration, proposal, or a get together with friends and family, the Whitsunday Islands will not disappoint.
- 5. VISIT PALM BAY RESORT: Palm Bay Resort is a beautiful boutique resort nestled in the neck of Long Island, one of the iconic islands of the Great Barrier Reef. With a secluded private cove, Palm Bay offers spacious Balinese inspired villas with extensive views to the Whitsunday passage and Coral Sea. Offering complete tranquility and seclusion, Palm Bay has been designed to intricately blend into its natural surroundings and is simply a stone's throw from some of Australia's most iconic reefs and beaches. During your Charter you can book an overnight Mooring to spend the day and night on the Island with full use of the facilities and access to the restaurant and pool, beautiful beaches and Island walks. Contact Palm Bay Resort 1300 655 126 or we can arrange it for you.



- 7. VISIT HAMILTON ISLAND: Part of the Whitsunday Island group, Hamilton Island is one of Australia's most spectacular and sought-after holiday destinations. This resort offers resort pool facilities, shopping, dining and the opportunity to explore the island on a rented golf buggy or free resort busses. It's also a great stop-over mid-charter for a bit of extra provisioning, if required.
- EXPERIENCE THE MAGIC OF UNDERWATER ART: The Whitsundays' Ngaro Underwater Marine Sculpture
  Trail is a unique tourist attraction and is best experienced at your own pace on board a Whitsunday Yacht
  Charter.



- 9. TAKE A NGARO INDIGENOUS CULTURAL TOUR: This guided tour will provide a unique experience delivered by traditional Ngaro Indigenous Guides. They will share stories and messages in the hope that guests develop a greater understanding of the history of the Ngaro Tribe, an ancient, island and sea tribe with strong traditions and customs.
- 10. SEE THE GREAT BARRIER REEF: The World Heritage listed Great Barrier Reef is one of the seven natural wonders of the world and the largest living structure. It is visible from outer space and stretches over 2000 km in length along the Queensland coast in Australia.









The Whitsundays region is ideally located near the central section of the Great Barrier Reef and is the perfect base to explore this aquatic wonderland. The Great Barrier Reef protects the Whitsunday Coast and Islands from ocean swells providing the region with some of the safest and smoothest sailing and cruising waters in the world. During the months of June to September, it's even possible to see migrating whales, including the humpback whale, as well as bottlenose dolphins.

A bareboat yacht charter is not permitted to visit the Outer Barrier Reef however; Cruise Whitsunday offers a full day tour to explore this region further. Another option is Air Whitsunday which offers scenic flights or snorkeling tours. Contact our reservation's team for more information.



For more information on what to do in the Whitsundays, visit Tourism Whitsundays.





# **ECO CERTIFICATION**

#### **ECO TOURISM CERTIFICATION**

What is Ecotourism? "Ecotourism is ecologically sustainable tourism with a primary focus on experiencing natural areas that fosters environmental and cultural understanding, appreciation and conservation".

Ecotourism aids in promotion of these sustainable practices, and we strive to maintain consistent levels of sustainability. It is strongly encouraged that all tourists in the area learn about safe practices and proper methods for keeping the reefs and the islands free from harmful impact. There are environmental standards in place which protect this region, such as limits on areas where fishing is not permitted, and spots where ships are restricted from mooring. This helps safeguard the delicate and vulnerable reefs around the island, beautiful natural structures and home to a variety of marine species.

Queensland Yacht Charters has been Eco Certified for 14 years and continues to improve and implement sustainable practices in all areas of our business.

#### **OUR WORLD HERITAGE AREA**

The Great Barrier Reef is the world's largest World Heritage Area. Because of its outstanding appeal it became a World Heritage area in 1981. The Great Barrier Reef Marine Park stretches more than 2300km along the north east coast of Australia and is about 12,000 years old. It is home to an enormous amount of fish species, corals, molluscs and protected species such as Dugongs, Turtles, Seabirds, Whales, dolphins etc.

The Great Barrier Reef ecosystem is not one long continuous reef but a complex system of various marine habitats that include over 3000 reefs, 600 continental islands and 300 coral cays.

The Great Barrier Reef Marine Park is a multiple use area with zoned areas that will help you identify what activities can occur in each area. There are 8 types of zones from General use through to Preservation.

#### Visit

 $\frac{file:///C:/Users/Amara\%20Vanek/Downloads/Recreational-Guide-to-the-Whitsundays-2021.pdf}{for a zoning map on the Whitsunday area.}$ 



#### What you can do to help

During your boat and area briefing, you will be given information on the do's and don'ts of the Marine Park Area. Please abide by the rules and regulations, respect other people using the area, reduce noise and aim to leave no trace of your visit. <u>Download the Visitor's Guide</u>.

#### We have on board all our vessels the following guides and information:

- 100 Magic Miles of the Great Barrier Reef Cruising Guide
- · Information on visiting the reef
- · Public moorings and anchoring
- Zoning Map
- Introduction to using the Marine Park booklet
- Information on protecting Whales, Dolphins, Dugongs, Turtles & Seabirds
- A visitor's guide to the National Park Islands and Ngaro Sea Trail.

The Great Barrier Reef attracts millions of visitors every year. To ensure your visit does not impact the marine environment and to keep it pristine for other generations to enjoy, it is recommended that you learn more about the reef prior to your visit. You can visit the following websites to access this information and find out more. There is some great information for kids to learn about and take back to school with them to share with others.

www.reefhq.com.au | www.gbrmpa.gov.au

#### INCIDENT REPORTING:

You can help protect our Marine Park by reporting incidents to the Queensland Yacht Charters Base or to the relevant authority.

#### **INCIDENTS SUCH AS:**

Oil/diesel/sewage spills, Marine animal stranding's/deaths/fish kills, tagged fish, unusual marine life sightings, crown of thorns starfish outbreaks/coral bleaching, tagged turtles, illegal fishing, marine incidents/accidents, zoning infringements, vessel collisions/groundings.

# ENVIRONMENT

- · Respect your surroundings and leave only footprints in the sand
- · Only use the engine or genset when needed
- · Recycle your garbage in the correct containers at the marina
- Respect regulations around marine reserves and private islands where disembarking is not permitted

# FISHING IN THE GREAT BARRIER REEF MARINE PARK

For those in the know, fishing around the Whitsundays can be very fruitful. For those not so knowledgeable, it can simply be fun to drop a line and see what happens. Having said that, there are many rules and regulations to abide by and it is advisable to get the latest updates by visiting <a href="https://www.daf.ald.gov.au/">https://www.daf.ald.gov.au/</a>

The information contained here is gained from many different sources and is by no means complete and is only to be used as a basic guide. You should do your own research before embarking on your fishing trip as changes to legislation etc. may occur.

#### WHAT TYPE OF FISH CAN YOU EXPECT TO CATCH IN THE WHITSUNDAYS?

Bluefin and mackerel are in abundance all year round. They can usually be located by the sight of seabirds skipping over the surface of the water where the tuna are. Casting or trolling around the headlands and in the passages between the islands should also land you a few good tuna for dinner. There is excellent estuary fishing to be found in Gulnare Inlet, Hill Inlet, Nara and Macona Inlets. Coral reef fishing can provide the likes of Coral Trout, Sweetlip, Emperor, Gropers etc.



Before visiting the Great Barrier Reef Marine Park, it is important you study the zoning map for the area you are visiting to be sure of the activities that you can do and where you can do them. A link to the zoning map is below. http://www.gbrmpa.gov.au/zoning-permits-and-plans/zoning/zoning-maps

#### WHY DO WE HAVE CLOSED SEASONS?

Closed seasons prevent people from fishing at certain times of the year to protect species at vulnerable times in their life cycle, such as during spawning seasons. Throughout the Queensland East Coast, a closed season applies to Barramundi from midday on the 1st November to midday 1st February. There are 3 x nine-day periods that have been implemented as closed seasons for the taking of all coral reef fish. These are October, November and December each year around the new moon phases. The closures apply to all Queensland East Coast waters between latitude 10'41'S and 24'50'S. The closures are designed to protect spawning aggregations of most Coral Reef Fish Species.

#### **MARINE HAZARDS:**

The box jellyfish is a potential hazard all along the Queensland Coast during November through to May, although peak season in the Whitsundays is more likely around March-April. The box jellyfish breed in the mainland estuaries and rivers and in summer with the rains they are usually washed down and found along the mainland coastline and very seldom around the islands.

The box jellyfish causes extremely severe stings and possibly death. Irukandji is a very small, hard to see jellyfish that can be extremely hazardous to the elderly or children. If you are stung, you usually don't feel the symptoms until 30 minutes afterwards. These jellyfish can be found everywhere but generally their presence is higher after having persistent strong northerly winds (usually October to March).

Wearing a stinger suit with the gloves, booties and hood is known to reduce the incidence of stings by 75% or more. So, it is well worth wearing one.

# SAILING AREA

## **CRUISING AREA:**

Our cruising area for most of our vessels extends from Bowen in the North to Mackay in the South the actual Cruising Limits are marked on the Charter Cruising Limits Map in red. You should be aware however, that no bareboat charter vessel is able to visit the outer Great Barrier Reef. Please be aware that assistance, if required, is not readily available from most of these outer areas which is why the limits exist to protect the Reef and to ensure your safety. We request, for your safety, that you are anchored by 4PM – as there is no Sailing allowed in the Marine Park after 4pm - this allows you plenty of daylight to see the reefs and bommies and to anchor or moor the vessel safely.

# **ANCHORAGES**

The following anchorage details have been sourced from "100 Magic Miles of the Great Barrier Reef" by David Colfelt.

#### **NARA INLET (HOOK ISLAND):**

Nara Inlet is our recommended first night stop on your yacht charter in the Whitsundays as it is a beautiful fjord like inlet. Entrance is on the starboard side as there is an extensive reef to port. Nara Inlet features ancient Ngaro Aboriginal cave paintings with a good bush walk and views over the inlet. Take a walk to the top of the waterfall which is spectacular after heavy rains. Anchoring only (no moorings) with very good holding and one of the best places for a sound night's sleep in all conditions.







**PLANTATION BAY:** Plantation Bay is a tranquil anchorage with a nice long beach to explore. Good anchoring in NW-NE and okay in E-SE-E up to 15 knots.

**NECK BAY:** has a great beach and you can access the other side of the island by a short walk. There is an extensive reef, so you need to watch the tides when going into shore. Good in S-SE winds and can be a bit rolly if it is more easterly.

#### **THOMAS ISLAND:**

There are anchorages on either side of Thomas that afford protection from all breezes up to 15 - 25 knots except from the west. There are nice sandy beaches on either side and this island is less frequented than those to the north. Some vessels are restricted in coming this far south. Check with reservations.

## WHITEHAVEN BEACH (WHITSUNDAY ISLAND):

This 5km beach of pure white silica sand is extremely popular and a must to visit on everyone's itinerary. Sometimes it can be rolly at night. Dusk and dawn if on the beach watch out for the sand flies. Good in all breezes but N-NE.

#### **CID HARBOUR (WHITSUNDAY ISLAND):**

Sawmill Beach is a very good anchorage in anything except W-NW-N winds. In this case anchoring in Dugong Inlet is an option in all but West winds. Sawmill Beach has a great walking track which is not too strenuous around to Dugong Beach or if you are fit and the whole day consider a walk to Whitsunday Peak for spectacular views over the Whitsundays. This anchorage is teeming with turtles and you will also spot Sea Eagles and the occasional dugong.

## **HAMILTON ISLAND RESORT:**

This resort island is located in the middle of the Whitsunday group and can be a great mid charter stop over for many reasons. You are free to use all the resort facilities (pools, restaurants, showers etc.) and there are a great many restaurants and cafes to choose from and a good range of activities to keep you amused. Fill up with water, top up the fridge and get rid of your garbage. There is also a Medical Centre, general store, bakery, bottle shop, bank, post office and many boutique clothing stores.

#### **CATERAN BAY (BORDER ISLAND):**

Good in E-SE-S-SW breezes but can be a little rolly as the wind easts. Best to visit in light wind conditions. Great for snorkeling and diving, has a pretty beach accessible at high tide. There are public moorings in place here and anchoring is permitted outside of the reef protection buoys.















## **MACONA INLET (HOOK ISLAND):**

Entrance to Macona is on the Port side. Almost as protected as Nara Inlet and has some nice sand beaches to explore. Good in all winds.



## **STONEHAVEN (HOOK ISLAND):**

This is a really good anchorage that has 10 or so moorings to pick up. Anchoring is also possible however it will be in fairly deep water. This anchorage is known for its bullets in strong breezes but does offer protection between N-E-SE-S between 15 – 20 knots. There are some snorkel spots to be found here.



#### LANGFORD REEF (LANGFORD ISLAND):

When approaching Langford from Stonehaven, be very careful to negotiate your path between the special mark on the southern end of Black Island and the starboard mark on the SE edge of Langford's sand spit. There are moorings to pick up here and very good snorkeling. Great lunchtime spot and walking along the sand spit which gets more exposed as the tide goes out is amazing. There is a great walking track and Underwater Sculpture nearby. Protected in SW-S-SE to 15 knots.



#### **BLUE PEARL BAY (HAYMAN ISLAND):**

Can be reached easily from Langford, making sure you stay on the outside of Akhurst Island as you make your way into this anchorage. There are moorings to pick up and some great snorkeling and diving to be found in this popular anchorage. Protected from NE-E-SE 15 – 25 knots this anchorage can get rolly at times. Hayman Island resort is not accessible to non-resort guests.



## **BUTTERFLY BAY (HOOK ISLAND):**

Is a great place for snorkeling or diving. There are quite a few public moorings in these bays but anchoring can also be done outside of the reef protection markers. Bullets can be frequent in strong southerlies, so if anchoring make sure it is well set. From Butterfly you can also dinghy around to Maureen's Cove for more beautiful snorkeling and diving. There is an abundance of fish and corals that can take you days to explore. This is not a good anchorage in northerlies and fishing is not permitted.



#### **PALM BAY RESORT (LONG ISLAND):**

A beautiful boutique resort nestled in the neck of Long Island. They offer a secluded private cove, and spacious Balinese inspired villas with extensive view of the Whitsunday Passage and Coral Sea. Moorings are available upon request (Limited to 2 mooring's). Contact Palm Bay Resort to plan your visit.





#### **MAY'S BAY:**

A pretty anchorage, can give a great view of the sun setting over the mainland. Caution must be taken when anchoring here as there are a few isolated bommies. The anchorage can be rolly in a more easterly breeze but suitable for conditions

E-SE-S 15 - 20 knots.



Good in E-SE-S-SW 15 – 25 knots. Can become rolly as the wind turns Easterly. Resort currently closed.

#### **DAYDREAM ISLAND RESORT AND SPA:**

There are moorings here which are located just outside the harbour entrance. Daydream Island no longer accepts Bareboat Charter Vessels.

#### **HOOK ISLAND RESORT:**

Hook Island – you can now pick up a mooring for 24 hours but there is no access to the resort. Bookings to be made through Explore Whitsundays.

#### **LINDEMAN ISLAND:**

You can visit the island but the resort is no longer open.











# **WEATHER**

The Whitsundays offers year-round weather conditions suited to everyone's unique preferences. Winter provides drier weather with warm days and cool nights. Summer offers hot, humid days with warm waters. January to March is the wet season in our tropics, with frequent showers. The best time to visit the Whitsundays is between April and August, when there is cooler and drier weather with average temperatures around 26°C.

Whales visit the Whitsundays every year on their annual migration north during the winter months. From June to September, whales are a common sight frolicking amongst the islands and even occasionally out on the Great Barrier Reef.



Climate in Airlie Beach:

Summer high: around 30°CWinter low: around 17°C

# WIND SYSTEMS

The sailing conditions in the Whitsundays are mostly easy, with short sailing distances.

The wind systems in the Whitsunday Islands are predominantly southerly to south easterly most of the year. In summer, the winds are northerly to north easterly.

The Whitsundays are situated near the Tropic of Capricorn, where the weather is tropical and pleasant virtually all year. From May to September the islands experience southeast winds, with northerly winds with calm periods prevailing during the rest of the year. Temperatures range from 25°C to 30°C in January, and 17°C to 23°C in July.

# **LOCAL FORECAST**

You can find the Whitsundays Coastal Forecast under the Bowen to St Lawrence forecast on the

Bureau of Meteorology website.









# RADIO SCHEDULES

In the Whitsundays there are two radio schedules daily for reporting the local weather and making contact with guests to record their daily location, answer questions and make suggestions, if required, regarding itineraries, suitable moorings, or report any issues. This is a Marine Park regulation.

QYC broadcast at 9:00am and 3:45pm daily and it is important that the charterer maintains radio contact at this time and takes note of the weather and responds with their location. Charterers are advised to stand-by for QYC to call your vessel, and to identify the channel you are calling on Either 82, 86 or 74.

# **HOLIDAY EXTRAS**

We provide a dinghy with outboard motor for all of our vessels, so you can explore the anchorages, get closer to snorkeling spots or go beach combing. For some extra fun we also have a range of options that you pre-book when completing your charter booking form. These are provided by external suppliers and will already be on board your vessel at commencement of your holiday. The extras include fishing gear, beach fun packs, beach towels, beach chairs, beach umbrellas, kayaks, wave skis, stand up paddleboards and board games.






Stinger suits can be hired from the dive shop in the Marina. Snorkeling equipment is provided free of charge on all our vessels and can also be collected from the dive shop prior to your charter. The dive shop provides a good array of sizes to suit your requirements for stinger suits and snorkeling equipment.







# DREAM YACHT SALES CHARTER OWNERSHIP

For 30 years Queensland Yacht Charters has offered the finest in chartering experience and we continue that tradition as Dream Yacht Charter in the Whitsundays. You can expect the best rates, the most diverse and well-kept fleet, and of course exceptional personal service from a company you know and trust. Plus, we offer worldwide sailing opportunities and flexible options that only Dream Yacht Charter can provide.

Sailing in the Whitsundays offers 74 impressive world heritage Islands to explore, as an owner with Dream Yacht Charter you can expand your horizons with the many benefits of Charter Ownership.

- Sail for up to 12 weeks per year
- · Choose from more than 50 destinations worldwide
- Choose from the widest range of monohulls and catamarans 31 62 ft
- Varied purchase options offering top guaranteed incomes / lowest down-payments
- Personalised attentive service on properly maintained yachts



# **QUEENSLAND**YACHT CHARTERS

member of



Dedicated Owner Relations team and online booking system

If you are interested in owning your own boat, privately or in charter, ask us about sales and professional yacht management in the Whitsundays or in our other 50+ locations.

You have the widest choice of brands, programs and locations offered by a Charter Company.

We look forward to helping you make your dreams come true. Get in touch with our yacht sales experts today.

#### **CHARTER**

www.yachtcharters.com.au Call +61 7 4946 7400

Email contact.aus@dreamyachtcharter.com

#### **SALES**

www.dreamyachtsales.com Call 0457 036 756

Email yachtsales.aus@dreamyachtcharter.com

We look forward to welcoming you to the Whitsundays. Please do not hesitate to contact us for any further information.